MAGNESCALE

digital gauge



Content:

Technical Data DT12, DT512	2
Technical Data DT32	3
Interpolator MT14, MT30	5,6
Technical Data U series	7
Accessories	8
Displays	10
Order code	11

Series DT, Series U

Key-Features:

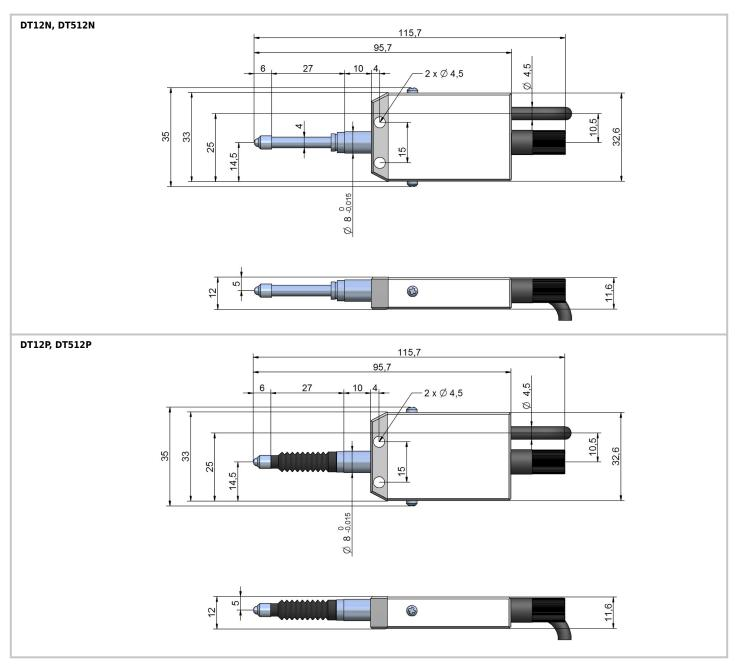
- Measurement ranges: 12, 32 mm (DT Series)
- Measurement ranges: 12, 30, 60 mm (U Series)
- Resolution up to 1 μm
- Linearity up to 2 μm
- Output signal A/B, TTL-Linedriver, EIA-422 with MT14
- USB (2.0 FS) interface with MT30 free evaluation software for download
- Protection class up to IP64
- Spring loaded and pneumatic versions
- Resistant against water and oil
- Life cycle up to 30 million strokes



DIGITAL GAUGES DT12, DT512

Model		DT12N	DT12P	DT512N	DT512P
Measurement range	[mm]	12			
Resolution	[µm]	5 1			1
Linearity (20°C)	[µm]	1	0		6
Displacement speed max.	[m/min]	depending on the unit to be	connected: 1 channel displays	(e.g. LT10A-105): 100 / 2 char	nnel displays (e.g. LT11A-201): 80
Rod principle			Spring	push-out	
Reference point		none			
Working temperature	[°C]		050		
Storage temperature	[°C]	-1060			
Measuring force	[N]	0.8 ±0.5	1.7 or less	0.8 ±0.5	1.7 or less
Protection class *		-	IP64	-	IP64
Weight	[g]	75	80	75	80
Life cycle		up to 30 million strokes			
Feeler		Steel ball tip ø3 mm, screw M2,5			
Cable length	[m]	2			
compatible display		LT1	LOA		LT11A

^{*}Excluding the interpolation box and connector

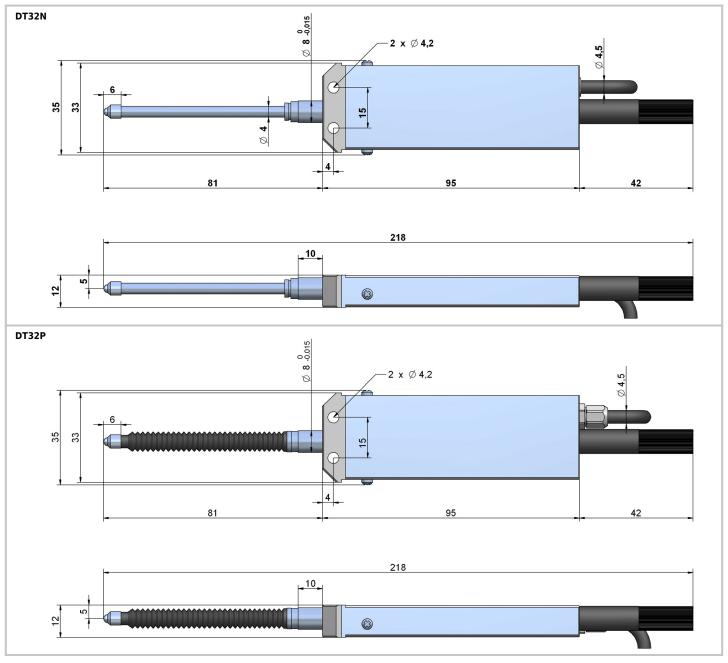




DIGITAL GAUGE DT32

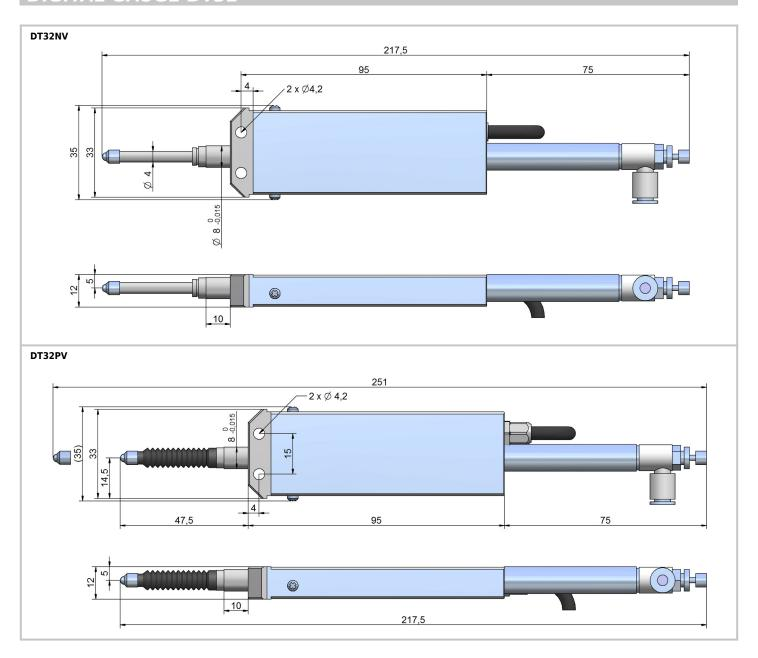
Model		DT32N	DT32NV	DT32P	DT32PV
Measurement range	[mm]	32			
Resolution	[µm]	5			
Linearity (20°C)	[µm]			10	
Displacement speed max.	[m/min]	depending on the unit to be o	onnected: 1 channel displays	(e.g. LT10A-105): 100 / 2 char	nnel displays (e.g. LT10A-205): 80
Rod principle		spring push-out Pneumatic push spring push-out Pneumatic push			Pneumatic push
Reference point		none			
Working temperature	[°C]	050			
Storage temperature	[°C]	-1060			
Measuring force	[N]	1.3 :	±0.8	2.9	9
Protection class *		-	-		IP64
Weight	[g]	appox. 120	appox. 140	appox. 120	appox. 140
Life cycle		up to 30 million strokes			
Feeler		Steel ball tip ø3 mm, screw M2,5			
Cable length	[m]	2			
compatible display		LT10A			

^{*}Excluding the interpolation box and connector

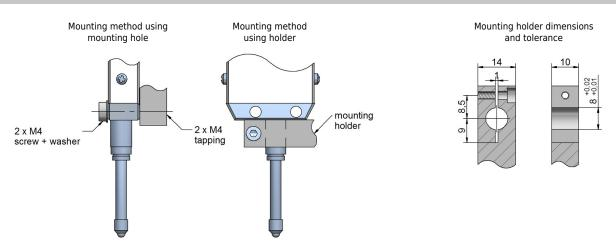




DIGITAL GAUGE DT32



INSTALLATION INSTRUCTION





INTERPOLATOR MT14

Using the interpolator unit MT14 the digital gauges of the series DT12, DT32 and DT512 can directly be connected to PLCs etc.

		MT14
Resolution	[µm]	MT14-01: 1 / MT14-05: 5 / MT14-10: 10
Displacement speed max.	[m/min]	100
Output signal		Voltage-differential line driver output (compliant with EIA-422)
Working temperature	[°C]	050
Storage temperature	[°C]	-1060
Supply	[VDC]	5, ±5 %
Consumption	[W]	1.2 (when output load of 120 Ω is connected)
Weight	[g]	approx. 90

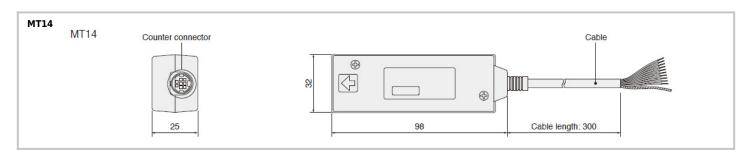
Description	Cable color
+ 5 V	red
0 V	white
0 V	brown
0 V	black
А	yellow
A -	blue
В	grey
В -	orange
alarm	purple
alarm -	green
FG	shield



 $\ensuremath{\text{0 V}}$ and the shield (FG) are connected with a capacitor.

Phase difference for phase A/B output in depending on the displacement speed v [m/min]				
MT14-01	MT14-05	MT14-10	Phase difference [μs]	
0 < v ≤ 2.5	0 < v ≤ 12.5	0 < v ≤ 25	20	
$2.5 < v \le 6.25$	12.5 < v ≤ 31.25	25 < v ≤ 62,5	8	
6.25 < v ≤ 12	31.25 < v ≤ 60	62.5 < v ≤ (100)*	5	
12 < v ≤ 24	60 < v ≤ (100)*		2.5	
24 < v ≤ 60			1	
60 < v ≤ (100)*			0.5	

^{*} An alarm is output at a traveling velocity of 100 to 115 m/min. The sampling frequency of the output signal is 120 μ s.

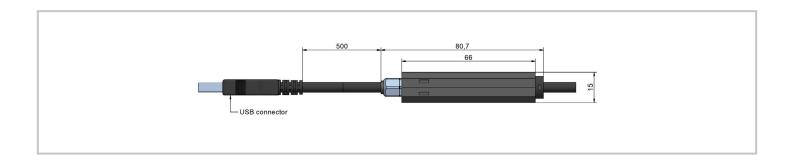




INTERPOLATOR MT30

Using the interpolator unit MT30 the digital gauges DT12, DT32 and DT512 can be connected to the USB port of a PC.

Model		MT30-01	MT30-05	
Resolution	[µm]	1	5	
Connectable digital gauge		DT512	DT12, DT32	
Accuracy (20°C)	[µm]	6	10	
Protection class		IP	40	
Vibration resistance	m/s²	100 (20H	z to 2kHz)	
Impact resistance	m/s²	1000 (11 ms)		
Communication interface		USB2.0FS		
Power supply	[VDC]	5 ± 5%		
Power consumption	[mA]	120 max.		
Operating temperature	[°C]	050		
Storage temperature	[°C]	-1060 (90% RH or less)		
Power supply	[VDC]	5, ±5 %		
Mass	[g]	approx. 50		
Cable length	[m]	Gauge <=> Interpolator: 0,3, Interpolator <=> USB: 0,5		
System requirement		CPU: Intel Core i3 or higher; RAM: 1 GB or higher; OS	: Windows7, Windows10 (32 bit/64 bit)	



USB SOFTWARE

With the free basic software tool the measuring values ca be read out and saved in an excel or csv file.

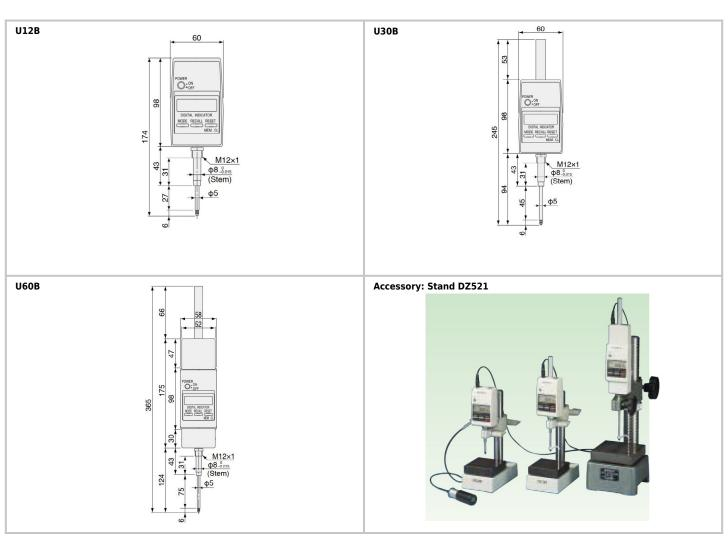
- Up to 8 gauges can be connected
- Easy to operate and setup
- Comparator function
- Calibration (Reset) function
- Scaling function
- Available in various languages
- Compatible with Windows 7/8/10 (XP possible)



DIGITAL GAUGE U

Model		U12B	U30B	U60B
Measurement range (MR)	[mm]	12	30	60
MR when using air release DZ173	[mm]	12	30	32
Resolution	[µm]		1	
Linearity (20°C)	[µm]		2	3
Measurement force (20°C)	[N]	1.3 or less	1.5 or less	2.2 or less
Display		LCD Display, 6 digits, minus display		
Displacement speed maximal	[m/s]	0.4		
Reference point		none		
Working temperature	[°C]	040		
Storage temperature	[°C]	-1050		
Supply *	[VDC]	6 VDC ± 10 % (with DC IN jack) 6 to 9 VDC ± 10 % (with data connector used)		ta connector used)
Consumption	[W]	1		
Feeler		Carbide ball tip, Mounting screw M2.5		
Weight	[g]	appox. 190	appox. 230	appox. 300
Included in delivery		Instruction Manual, lift lever, and dedicated spanner		

^{*} Power supply unit AC-K02 please order separately





ACCESSORIES DT SERIES

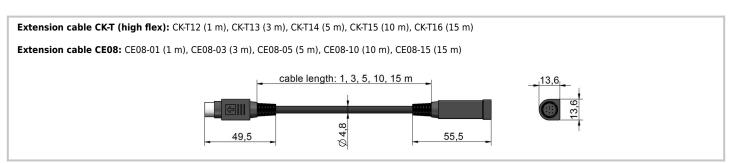
Feeler Set DZ5100: 1. Off-center contact point: ø1,0 mm steel ball 2. Flat carbide contact point ø 6,5 mm 3. Plastic ball contact point ø3,0 mm, nylon ball 4. Pin contact point ø1,5 mm Ø 6,5 Ø5 Ø 1,5 10 Tastkopf-02 Roller DZ100: Tastkopf-01 * Tastkopf-01: steel (standard) Taskopf-01-HM: cemented Tastkopf-02: steel Tastkopf-02-HM: cemented carbide Tolerance <3 µm/turn Ø 4,5 carbide Tastkopf-01-R: ruby Tastkopf-01-K: ceramics Ø 10 M2.5 Lift lever DZ161 Coupling DZ191: Ø 18 mounting screw for machine carriage (M5) nut (M5) 30 5 3 x M3x5 M2.5 M2,5 mounting hole unit : mm

* Material of the feeler balls:

steel: for standard applications

ruby: much harder and wear resistant than steel, non-conductive, for all applications except for measuring on aluminium and cast iron

ceramics: comparable to ruby, best choice for measuring on aluminium and cast iron





ACCESSORIES DT SERIES

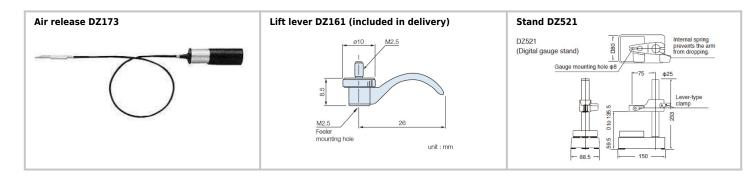
Airlifter DZ176 102,7 77,7

Measuring range	[mm]	012
Digital gauge		DT12, DT512
Air pressure	[kPa]	250700
Working temperature	[°C]	050
Storage temperature	[°C]	-1060
Weight	[g]	41
life cycle		up to 30 million strokes

Mode of operation:

- Use an air tube with an outer diameter of 4mm.
- The supply air should be cleaned by using a filter.
- Without the airlifter a spring inside of the sensor pushes the rod outwards.
- With the airlifter installed the rod will be pulled inside by a stronger spring inside of the airlifter.
- When air is supplied the rod will be pushed out again and the measurement can begin.
- The rod retraction speed can be adjusted by the speed controller mounted on the DZ176.

ACCESSORIES U SERIES





DISPLAYS

	LT10A		LT11A	
Suitable gauges	DT12, DT32		DT512	
Standard (without interface)	LT10A-105 (1 channel model)	LT10A-205 (2 channel model)	LT11A-101 (1 channel model)	LT11A-201 (2 channel model)
With BCD interface	LT10A-105B (1 channel model)	LT10A-205B (2 channel model)	LT11A-101B (1 channel model)	LT11A-201B (2 channel model)
With RS232 interface	LT10A-105C (1 channel model)	LT10A-205C (2 channel model)	LT11A-101C (1 channel model)	LT11A-201C (2 channel model)
LCD Display	5 digits		5 digits	
Resolution	5/ 10 μm, selectable		1/ 5/ 10 μm, selectable	
ADD/ SUB-Function	- model LT10-2xx: A+B, A-B, B-A		-	model LT11-2xx: A+B, A-B, B-A
Working temperature	0+	0+40 °C		+40 °C
Storage temperature	-10+50°C		-10	.+50°C
Weight	220 g to 270 g (d		epending on the model)	
Consumption	1.8 W to 4 W (depending on the model)			
Supply	9.0 to 26,4 VDC			

Key Features

- Resolution : selectable
- Suitable for panel mounting
- Direct interfacing from display unit to PLC or computer

 Current values, maximum, minimum, peak-to-peak values and GO/NO GO evaluation included as standard functions.

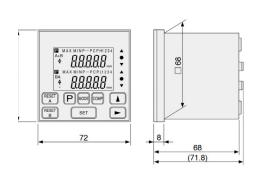
 ADD/SUB function (2-channel model)

 Full lineum for various applications.
- Full lineup for various applications

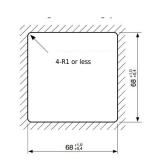


Connection cable DZ252 for LT Display with RS232 interface for connection to a PC, RS232 card, etc. DZ252 cable for RS232C (for LT and U series), round 8-pin male <-> D-sub 9-pin female 40 2000 27



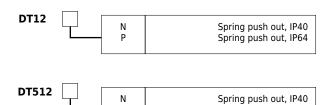


Panel cut-out







ORDER CODE DIGITAL GAUGE





Spring push out, IP64





ORDER CODE DISPLAY





ORDER CODE INTERPOLATOR





ACCESSORIES

Accessories	
DZ100	Roller
DZ176	Air lifter
DZ191	Coupling
DZ5100	Feeler Set
DZ161	Feeler Set
DZ252	RS232 cable (for LTC Display), Sub-D connector
Tastkopf-01	Standard (included in delivery)
Tastkopf-01-HM	Cemented carbide ball
Tastkopf-01-R	Ruby ball
Tastkopf-01-K	Ceramics ball
Tastkopf-02	Steel plate
Tastkopf-02-HM	Cemented carbide plate
Accessories for	Series U
AC-K02	Power supply unit
DZ173	Air lifter
DZ521	Stand
DZ5100	Feeler Set

Connection cable			
CE08-1	1 m, extension cable		
CE08-3	3 m, extension cable		
CE08-5	5 m, extension cable		
CE08-10	10 m, extension cable		
CE08-15	15 m, extension cable		
CK-T12	1 m, high flex extension cable		
CK-T13	3 m, high flex extension cable		
CK-T14	5 m, high flex extension cable		
CK-T15	10 m, high flex extension cable		
CK-T16	15 m, high flex extension cable		
USB-extension ca	able		
CE38-01	1 m, USB		
CE38-02	2 m, USB		
CE38-04	4 m, USB		







Subject to change without prior notice.